Thank you for taking part in the Scleroderma Foundation's "Stepping Out to Cure Scleroderma!" We appreciate your support of our mission. Here are some instructions to help you join a team as a team member.

If you have any other questions, please contact your walk's event manager (visit the "Contact Info" tab on the walk website for the preferred contact method). You also may contact our National Office toll-free at (800) 722-4673.

Note: The Team Captain must create the team first before you can join it. If you don't see the team you'd like to join in the list of teams, check with the Team Captain to see if he/she has created or re-activated the team for this year's event. You can always register as an individual and be added to a team at a later date.

STEP 1 - On the event's homepage, click "I want to attend the event & register"



STEP 2 - Click "Join a Team"



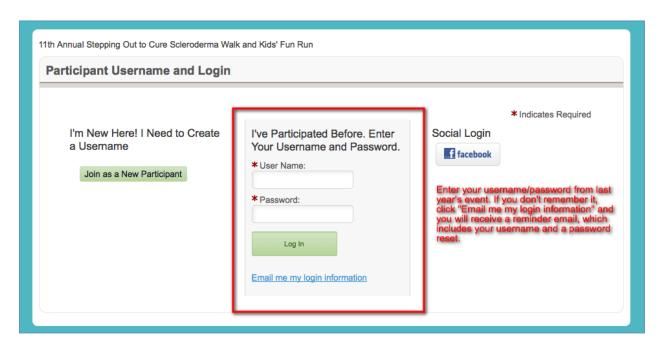
-CONTINUE ON NEXT PAGE -



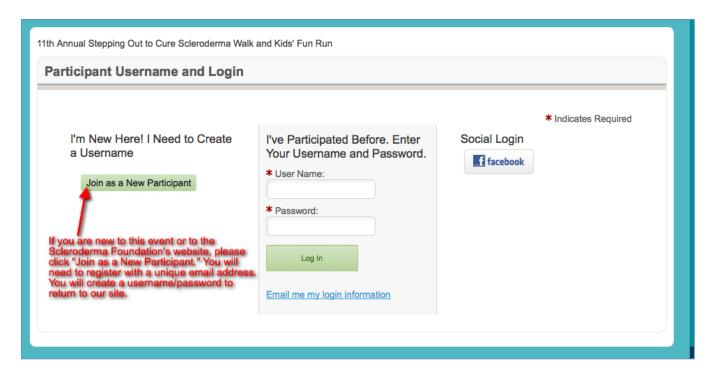


## STEP 3 - Enter your username/password

# Returning event participants:



# New event participants:

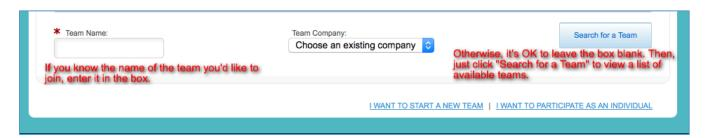


## -CONTINUE ON NEXT PAGE -

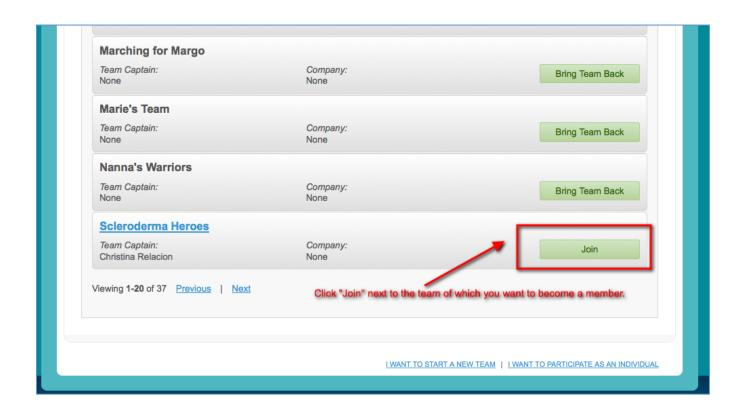




## STEP 4 - Search for a Team



#### STEP 5 - Join a team

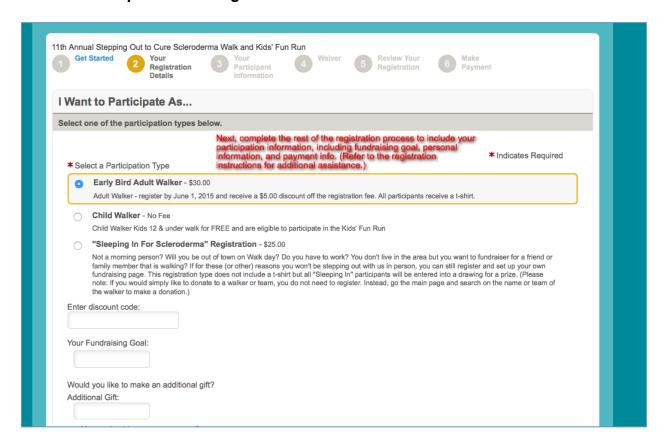


#### -CONTINUE ON NEXT PAGE -





## STEP 6 - Complete Your Registration



Note: In addition to participating as a team member, each event also has different participation types, such as walker, runner, adult, seniors, children, virtual walker, etc. that you will need to select. You will also set-up your fundraising goal, select a t-shirt size (if applicable), provide your contact and payment information.

If you need further assistance with your registration, refer to the How-To Register Guide.

#### **CONTACT OUR OFFICE FOR ASSISTANCE**

- 1. Call the National Office at (800) 722-4673.
- 2. Our staff can help you complete the registration process and join a team for this year's event.
- 3. Please be prepared to provide us with: Event Name/Date, Your Email Address, and the Name of the Team you would like to join.



